

Press Conference 2019 Düsseldorf | 15 October 2019



Global Perspective Production*



* Estimates F = Forecast



Incoming Orders German Plastics and Rubber Machinery



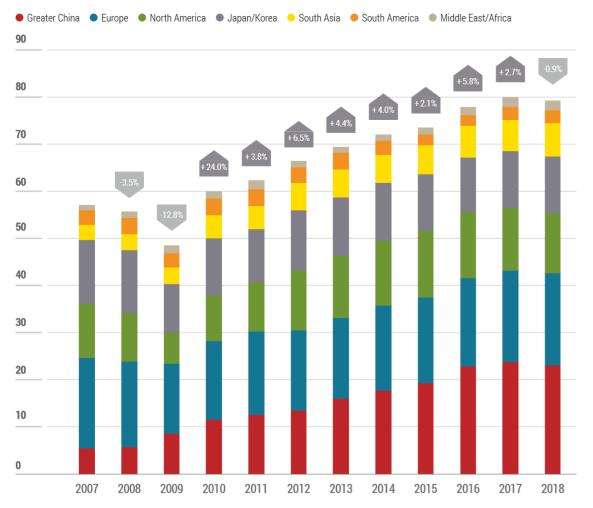


Source: VDMA

Non-adjusted indices =



World Passenger Car Production Million Units

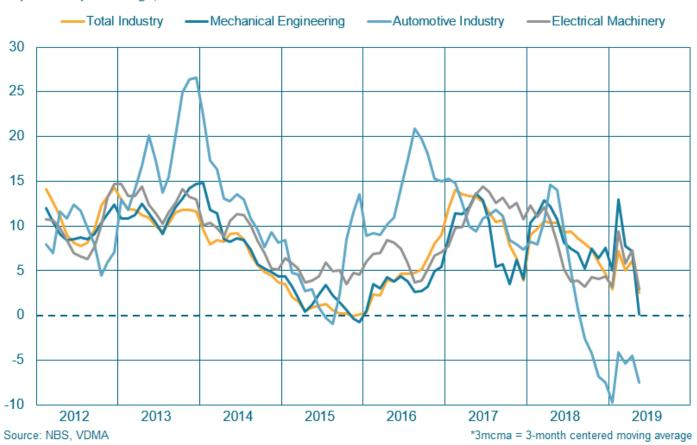


Source: European Automobile Manufacturers Association, IHS MARKIT, OICA



Revenue in China by sectors





European Export of Plastics and Rubber Machinery to China

1st half 2019 yearover-year change:

- 10%



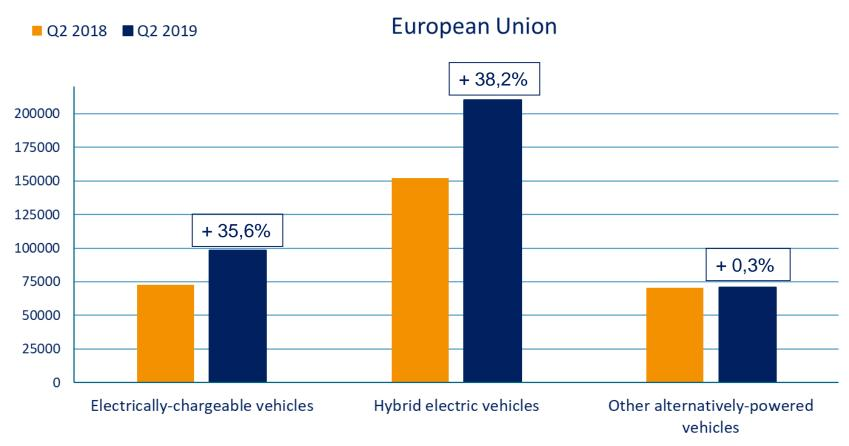
Passenger Car Production in the EU Units



Source: European Automobile Manufacturers Association, IHS MARKIT, OICA



Game changer – alternative drives - passenger car registrations in the EU



Source: European Automobile Manufacturers Association



Bilateral machinery trade between USA and China



*) Chapter 84 in HS trade system: Nucelar reactors, boilers, machinery and mechanical appliances and parts thereof.

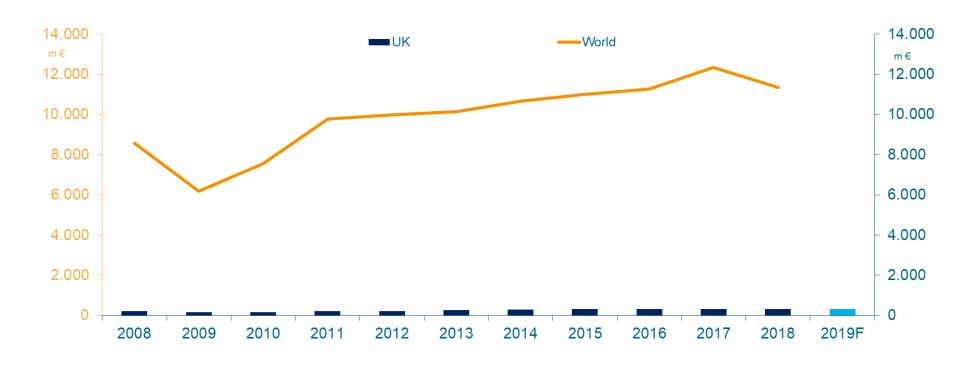
**) First, second and third round of US tariffs against China and Chinese retaliatory tariffs.

Source: USITC, VDMA.

***) Additional tariffs raised from 10% to 25%.



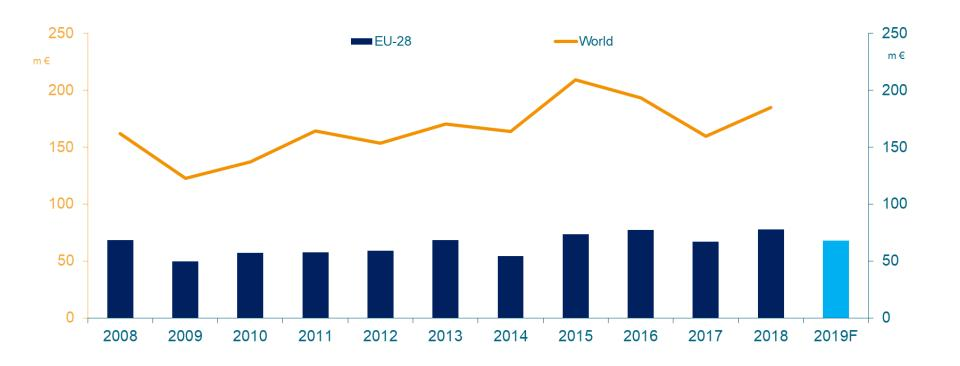
EU-28 Exports to UK/World Plastics and Rubber Machinery



F = Forecast Source: VDMA



United Kingdom Exports to EU-28/World Plastics and Rubber Machinery

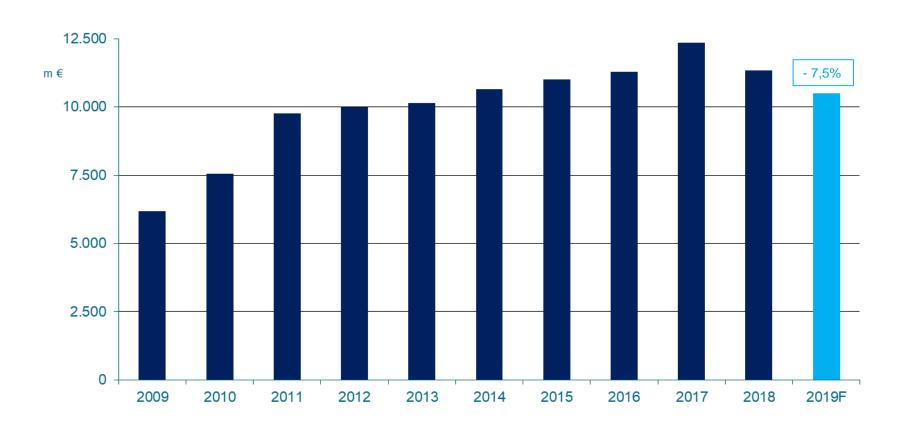


F = Forecast

Source: VDMA



EU-28 Exports to the World Plastics and Rubber Machinery

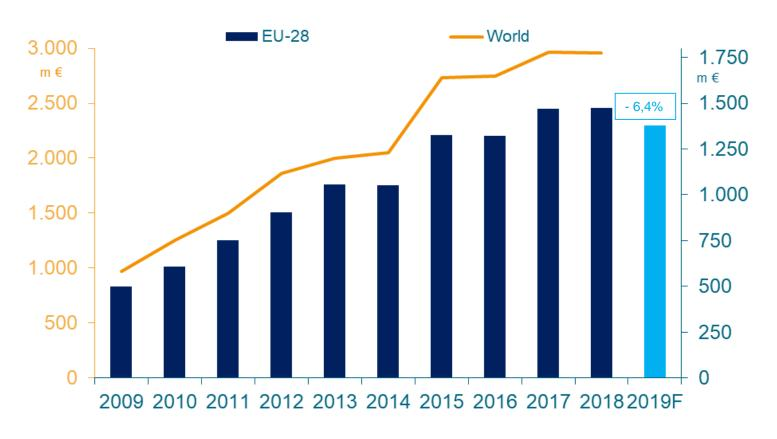


F = Forecast

Source: VDMA



Exports to USA Plastics and Rubber Machinery



F = Forecast Source: VDMA



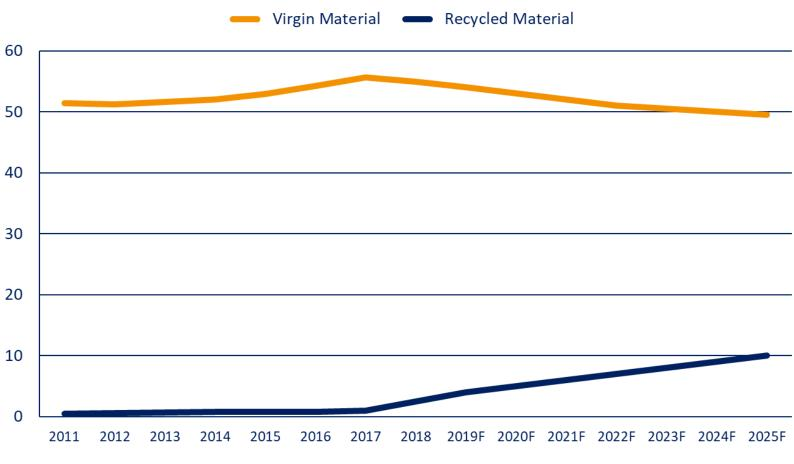
Exports to China Plastics and Rubber Machinery





Game Changer - Circular Economy

European Plastics Consumption (m tons)





Game Changer Circular Economy

- Use of recyclates in Europe should reach 10 million tons by 2025 (2.5 million in 2019) European Commission – EU Plastics Strategy
- 100 percent of plastics packaging should be recycable by 2030 (European Commission – EU Plastics Strategy)
 - → Image of plastics packaging improves
 - → Market will shift towards recyclates
 - → Circular Economy is growing
 - → Machine manufacturers deliver enabling technology



Production 2018

■ World: 36.8 bn €

EUROMAP: 15.6 bn €

Germany: 7.9 bn €

Italy: 2.9 bn €

Forecast 2019 & 2020

World: -10% (2019: 33.1 bn €) | -5% (2020: 31.5 bn €)

■ EUROMAP: -10% (2019: 14.0 bn €) | -5% (2020: 13.3 bn €)

Germany: -10% (2019: 7.1 bn €) | -5% (2020: 6.7 bn €)

Italy: -10% (2019: 2.6 bn €) | -5% (2020: 2.5 bn €)